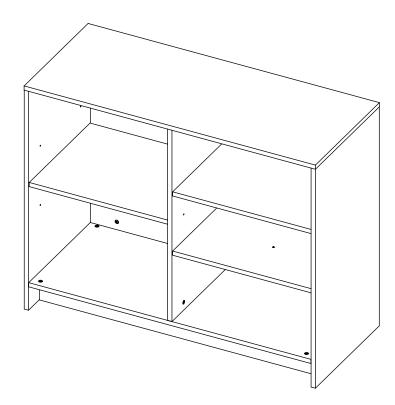
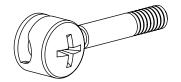
## **48" LONG WRAP COUNTER UNIT**

Item # PW-WC48



## **INCLUDED HARDWARE**





38X CAM LOCK

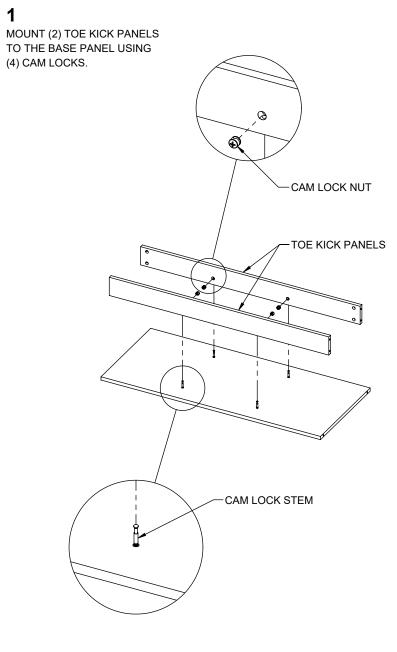
12X SHELF PIN



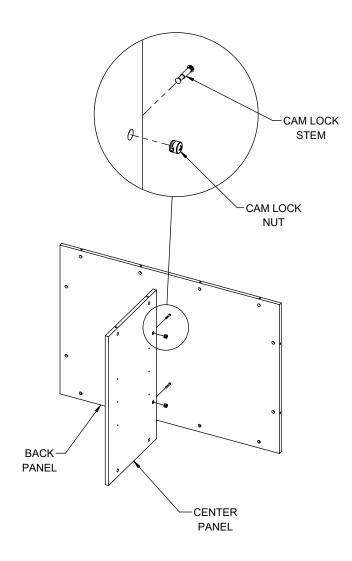
22X STICKER



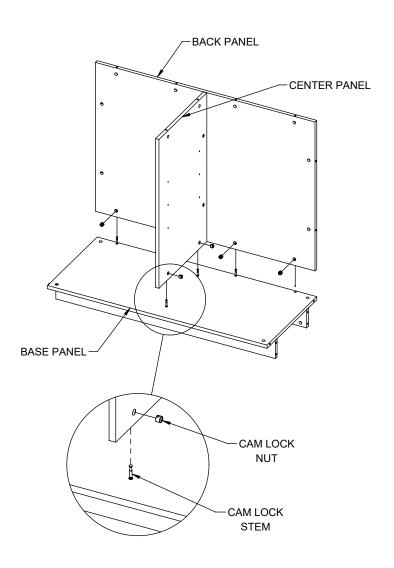
2 PEOPLE REQUIRED FOR ASSEMBLY



2 MOUNT THE CENTER PANEL TO THE BACK PANEL USING (2) CAM LOCKS.

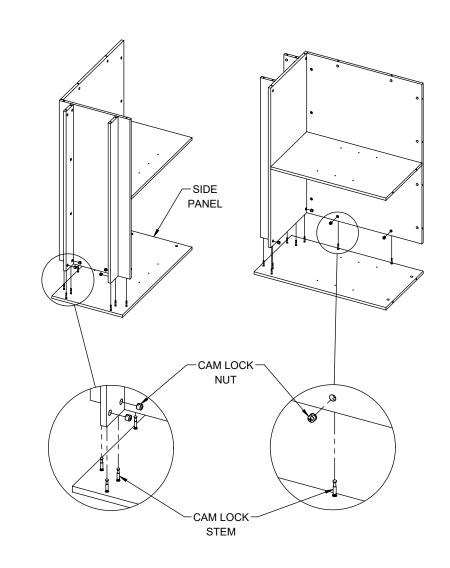


MOUNT BACK AND CENTER PANEL TO THE BASE PANEL USING (6) CAM LOCKS.

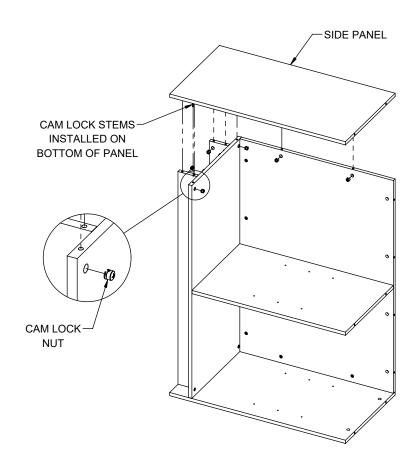


**4** MOUNT (1) SIDE PANEL TO

THE REST OF THE UNIT USING (8) CAM LOCKS.



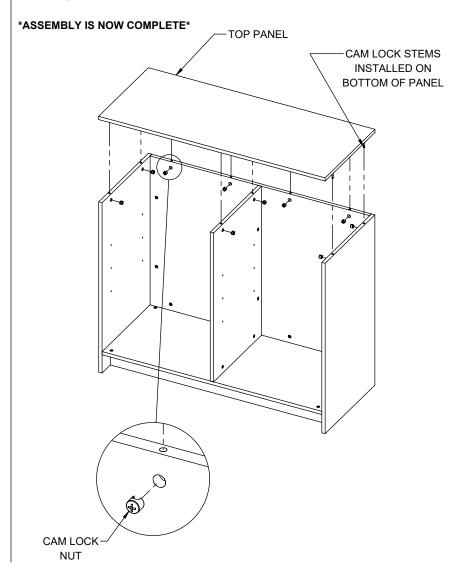
MOUNT THE OTHER SIDE PANEL TO THE REST OF THE UNIT USING (8) CAM LOCKS.



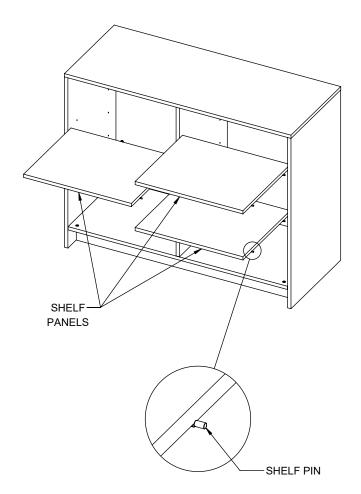
6

MOUNT THE TOP PANEL TO THE REST OF THE UNIT USING (10) CAM LOCKS.

COVER ANY EXPOSED HOLES WITH STICKERS.



7
INSTALL (3) SHELF PANELS AT
DESIRED HEIGHTS USING (4)
PINS PER SHELF.



## \*ASSEMBLY IS NOW COMPLETE\*

